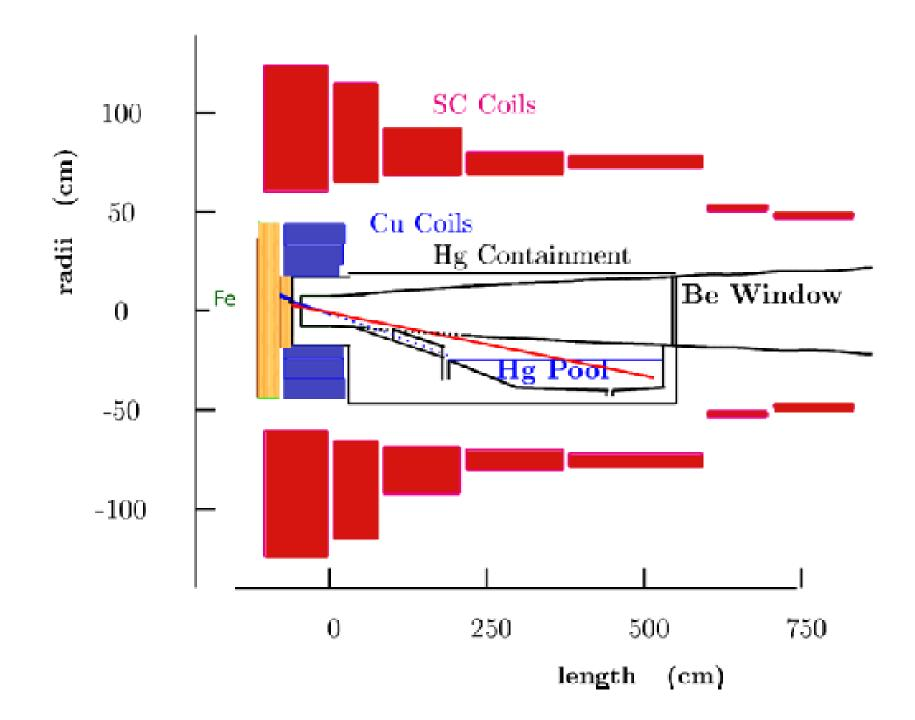
Optimized Target Parameters for Mercury Jet

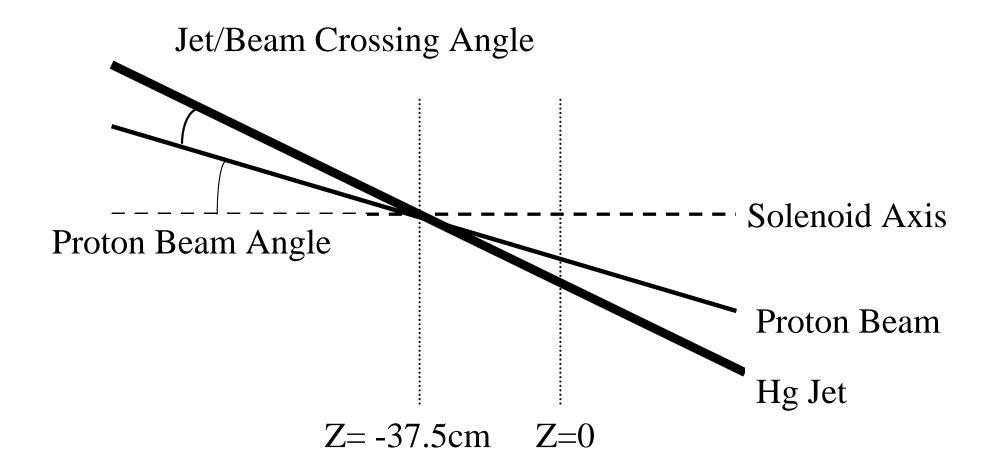
X. Ding, D. B. Cline UCLA H. Kirk, J. S. Berg BNL

2nd Princeton/Oxford High-Power Targets Workshop Princeton November 6-7, 2008

Outline

- 1. Optimization method
- 2. Simulated target parameters
- 3. Target radius, beam angle and jet/beam crossing angle interpolation
- 4. Normalized Meson Study
- 5. Mesons through cooling





Optimization Method

- 1) Vary the target radius with the initial beam angle of 67mrad and beam/jet crossing angle of 33mrad. Count the mesons (positives +negatives) that cross the transverse plane at 50m downstream with the 40MeV<KE<180MeV selection. Make polynomial fit and find the target radius corresponding to the peak of mesons;
- 2) Vary the beam angle with above new target radius to find the value at the peak of mesons;
- 3) Vary the beam/jet crossing angle with above both new target radius and beam angle to find the value at the peak of mesons;

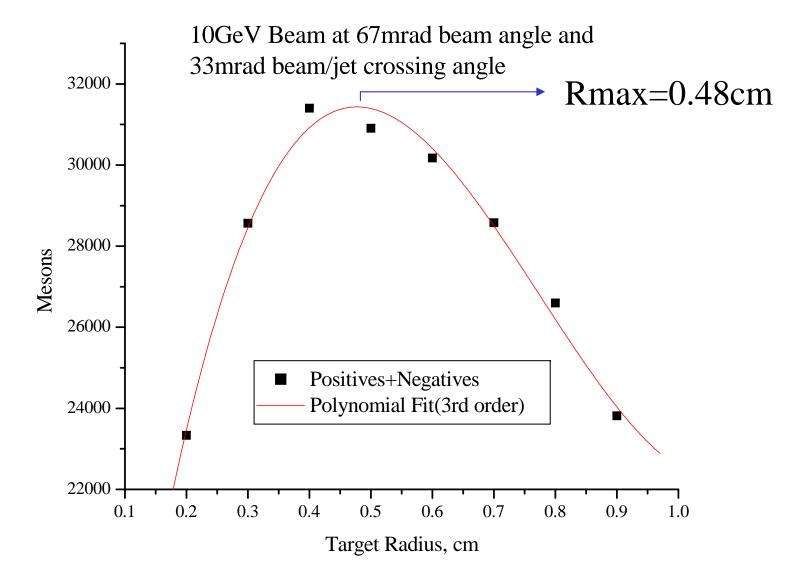
Optimization Method

- 4) Repeat the above procedure three times to find the converged target parameters;
- 5) Make interpolation with the final target parameters from above procedures at 10, 50 and 100GeV and get the new parameters at 20, 30, 40, 60, 70, 80 and 90GeV;
- 6) Vary the target radius with the interpolated beam angle and beam/jet crossing angle and compare the optimized data from simulation with that of interpolation.

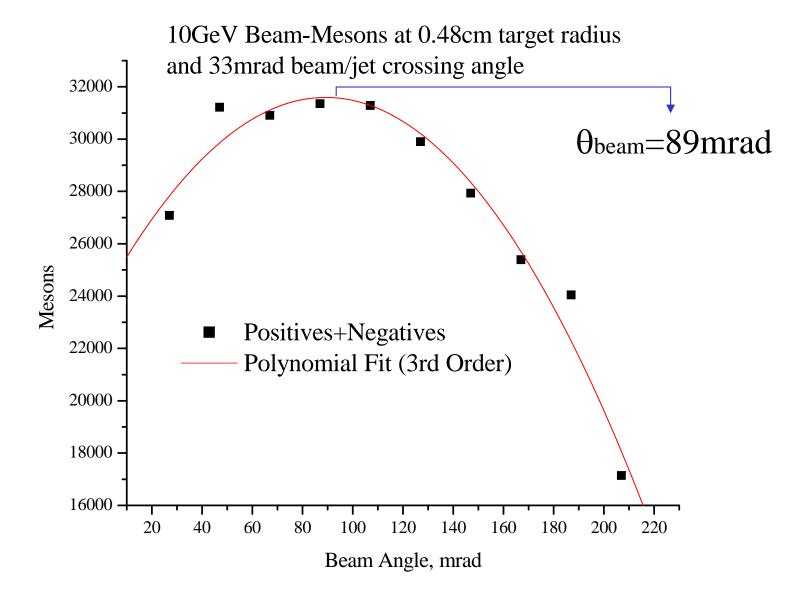
Initial Target Parameters

Beam	Beam	Beam/Jet
Energy	Angle	Crossing Angle
GeV	mrad	mrad
10, 50, 100	67	33

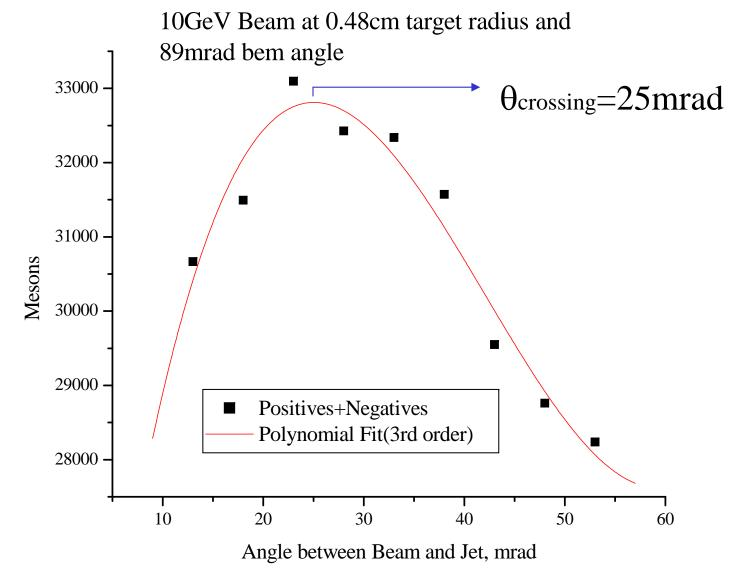
Step 1: Vary the Target Radius



Step 2: Vary the Beam Angle



Step 3: Vary the Beam/Jet Crossing Angle

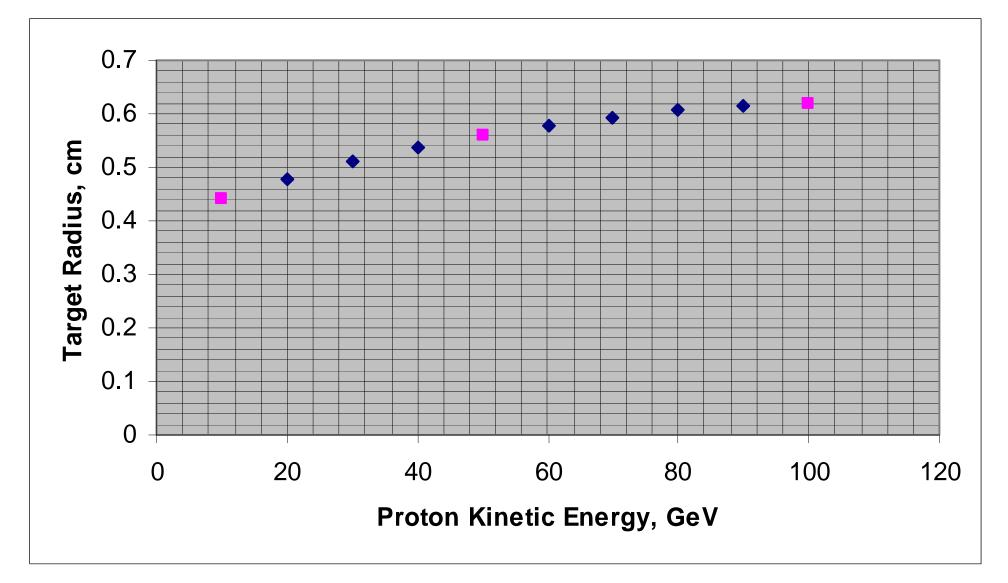


Beam Energy GeV	Run No.	Vary Target Radius Cm/Mesons	Vary Beam Angle mrad/Mesons	Vary Beam/Jet Crossing Angle mrad/Mesons
	zero		67	33
	1st	0.65/111063	138/125871	26.5/126145
50	2nd	0.59/127089	129/127709	25/124165
	3rd	0.57/128246	127/127700	23/127168
	4th	0.55/128382	124/127760	23.36/126560

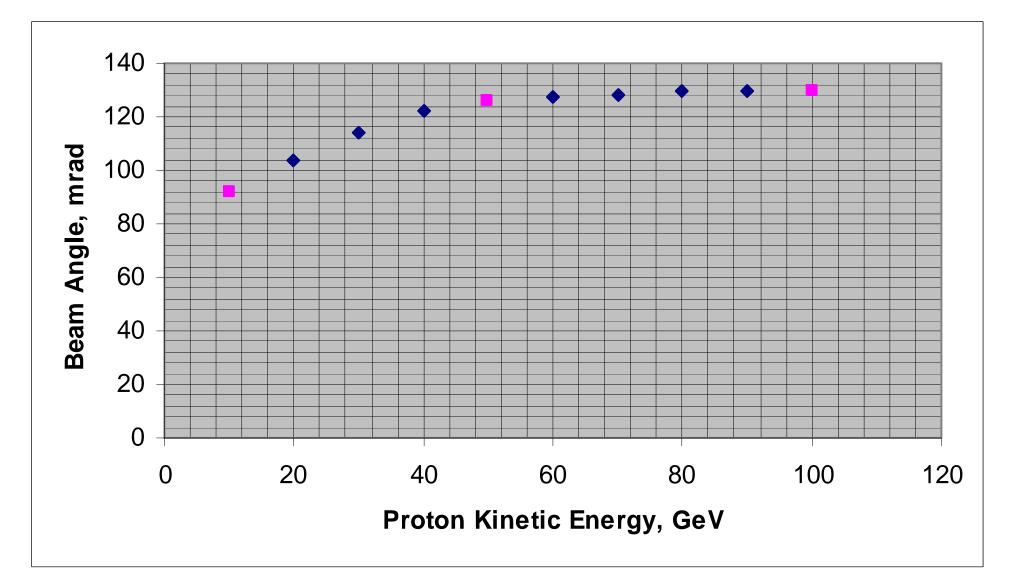
Final Target Parameters

Beam Energy GeV	Target Radius cm		Beam/Jet Crossing Angle mrad
10	0.44	92	22
50	0.56	126	22
100	0.62	130	22

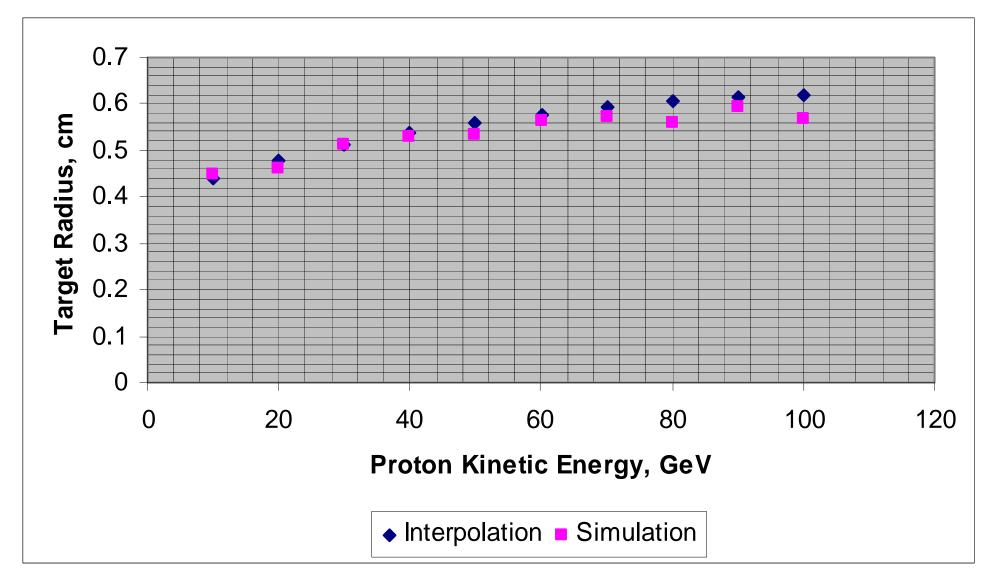
Interpolation of Target Radius

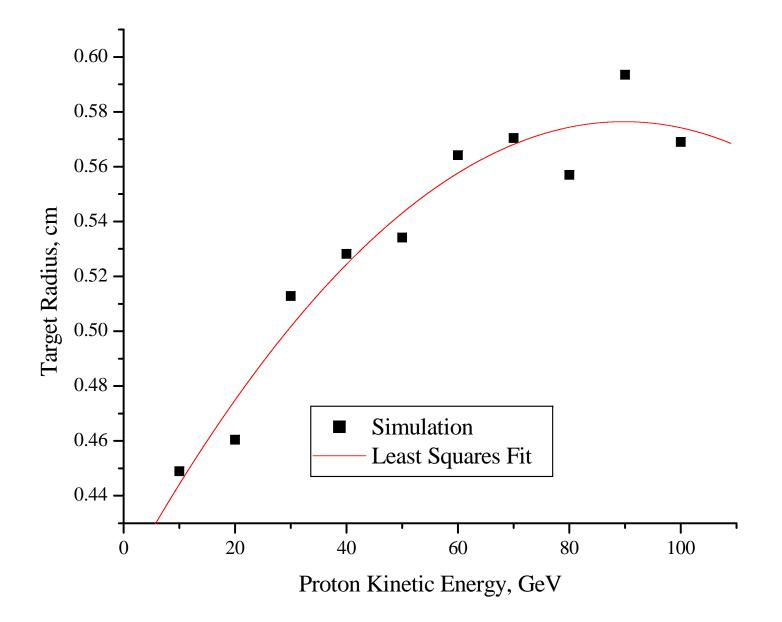


Interpolation of Beam Angle

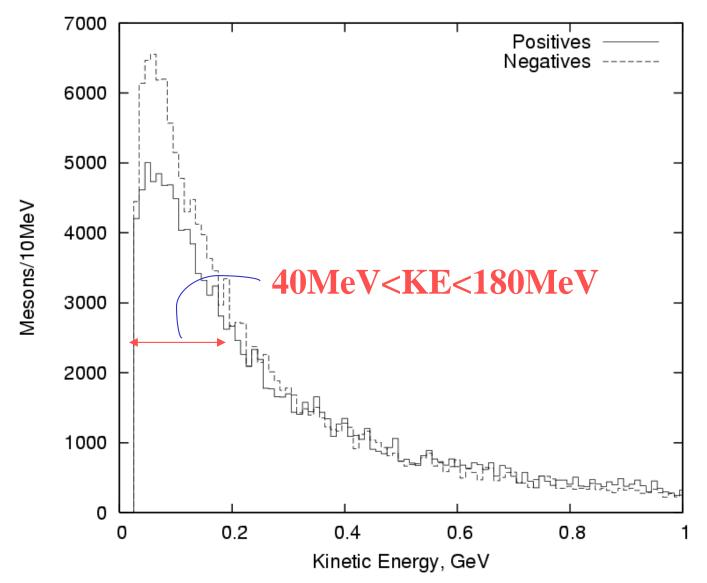


Compare Interpolation with Simulation

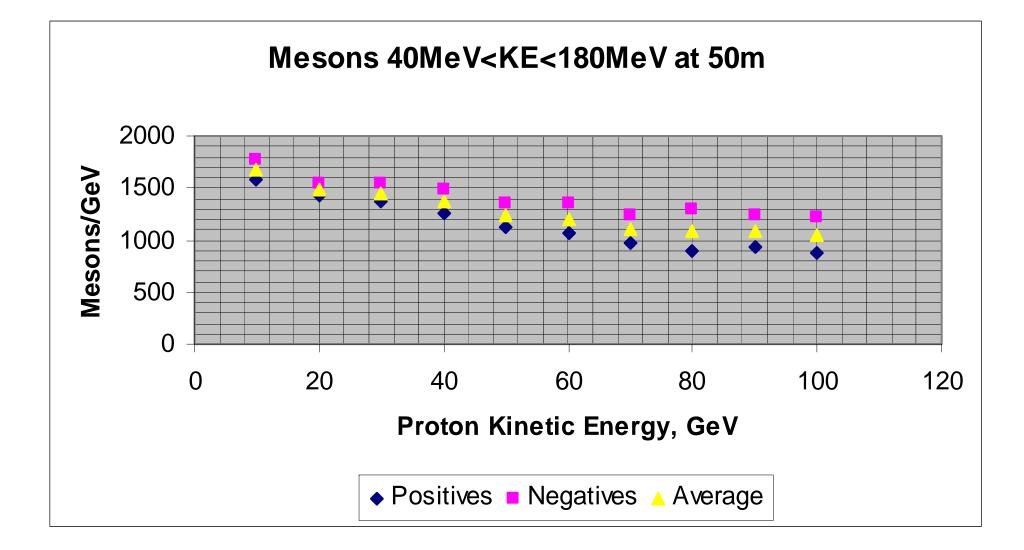




50GeV Beam-Mesons at 50m

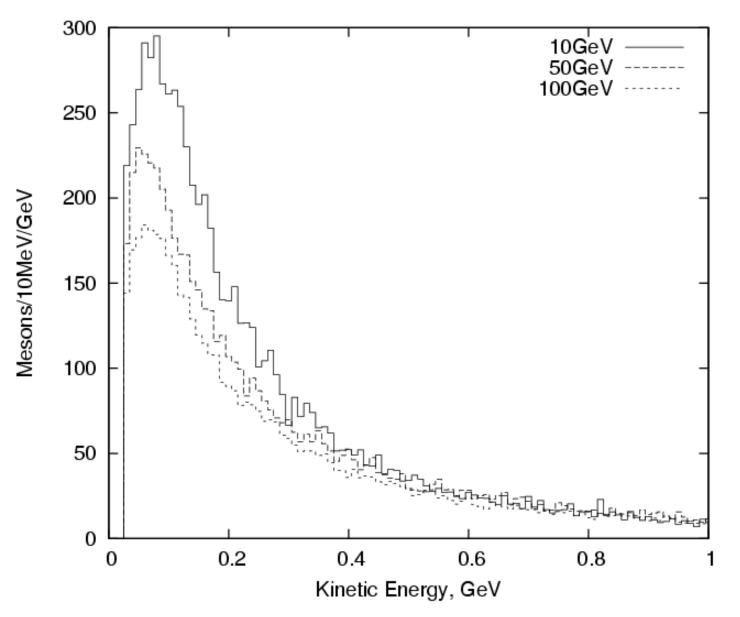


Normalized Meson Production



Normalized Mesons at 50m

(Positives+Negatives)

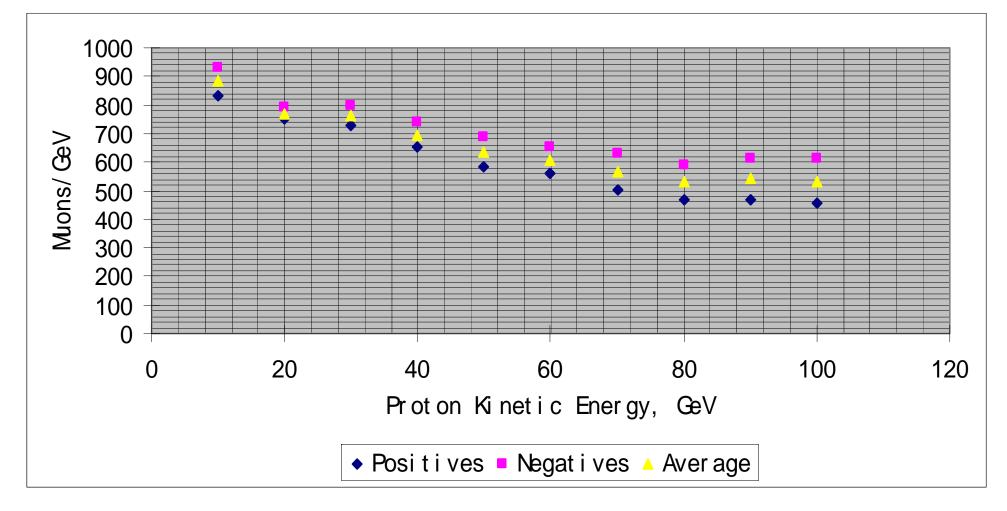


Process Mesons through Cooling

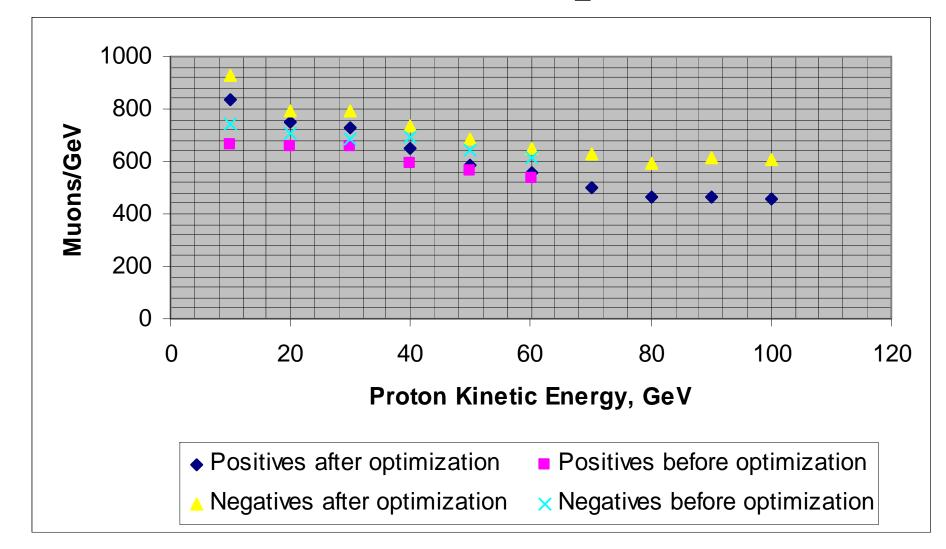
- 1. Generate output file for ICOOL at z=0m with MARS;
- 2. Run ICOOL 3.13 to create output file for ECALC9F from the front end of Neutrino Factory to the end of cooling;
- 3. Run the ECALC9F and performs a standardized emittance analysis to get post-cooling muons within

the acceptance of $\varepsilon_{\perp} = 30\pi mm$ and $\varepsilon_{L} = 150\pi mm$.

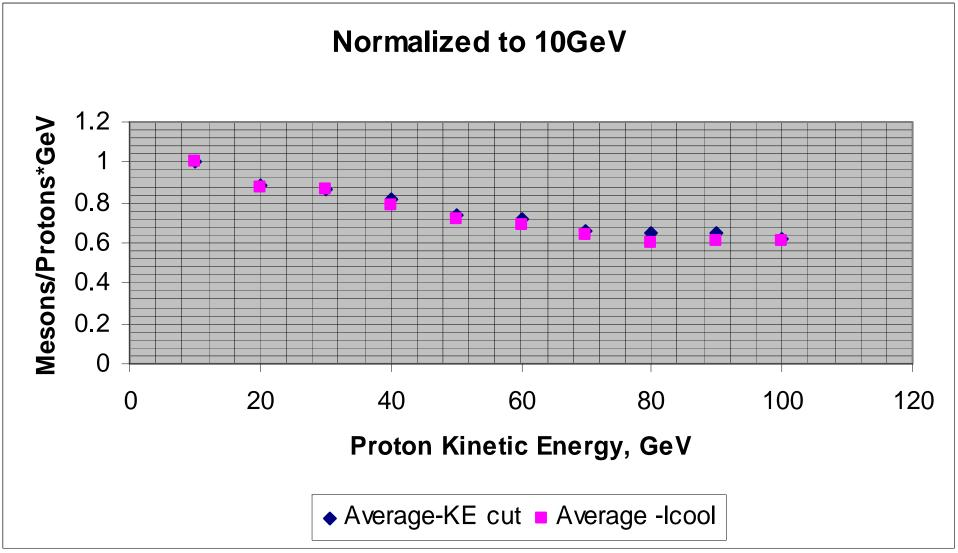
Post-cooling Muons within Acceptance of $\varepsilon_{\perp} = 30\pi$ mm and $\varepsilon_{L} = 150\pi$ mm



Comparison of Post-cooling Muons with and without Optimization



Normalized Distribution



Summary

- A method is set up to find the optimized target parameters (target radius, beam angle and beam/jet crossing angle) at beam energy of 10, 50 and 100GeV with MARS
- Interpolation is consistent with simulation to determine the optimized target parameters at other beam energies
- Simulated results of normalized mesons at z=50m and post-cooling muons are higher than those without optimization.
- Further simulations below beam energy of 10GeV are under study

Backup

Beam	Run	Target	Beam Angle	Angle between
Energy	No.	Radiusmrad/		Beam and Jet
GeV		cm/Mesons	Mesons	mrad/Mesons
	1st	0.48/31424	89/31593	25/32811
10	2nd	0.47/32589	90/32614	21.5/32728
	3rd	0.44/32342	92.5/33131	19.3/32893
	4th	0.43/33294	92/32936	15.1/32921
	1st	0.65/111063	138/125871	26.5/126145
50	2nd	0.59/127089	129/127709	25/124165
	3rd	0.57/128246	127/127700	23/127168
	4th	0.55/128382	124/127760	23.36/126560
	1st	0.71/188203	135/208144	25/211134
100	2nd	0.63/212628	134/212007	22.5/212680
	3rd	0.59/213459	129/215625	23.75/211189
	4th	0.62/213620	120.7/213517	21.56/213447

Cubic Interpolation

Beam Energy	Target Radius	Beam Angle
GeV	cm	mrad
10	0.44	92
20	0.4769	103.7359
30	0.5103	114.2068
40	0.5386	122.0743
50	0.56	126
60	0.5771	127.3815
70	0.5927	128.4942
80	0.6058	129.3161
90	0.6153	129.8254
100	0.62	130

Comparison of Interpolation with Simulation

Beam	Target Radius	Target Radius	Target Radius
energy	Interpolation	Simulation	Least Squares Fit
GeV	cm	cm	cm
10	0.44	0.449	0.444
20	0.4769	0.4605	0.475
30	0.5103	0.5128	0.5017
40	0.5386	0.5282	0.5244
50	0.56	0.5342	0.5431
60	0.5771	0.5642	0.5577
70	0.5927	0.5705	0.5681
80	0.6058	0.557	0.5744
90	0.6153	0.5935	0.5764
100	0.62	0.569	0.5741