#### Pavel Snopok University of California Riverside

May 11, 2010



Outline





#### Individual sections

#### 4 Absorbers





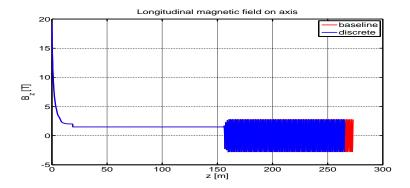
Lattices

#### Lattices

- "Baseline": ACCEL model 10 for RF, continuous change of frequencies, 150 cells (112.5 m) of the cooler section, constant length buncher cells.
- "Discrete": limited number of predefined RF frequencies/gradients, 140 cells (105 m) of the cooler section, variable length buncher cells (1, 2 or 3 RF per cell).

Magnetic field profile

# Magnetic field profile



Magnetic field looks ok (apart from the 2 T to 1.5 T jump between capture and decay sections). Field maps are generated by a separate script.

4/13

Individual sections



Nothing to report, pions get focused, decay in a 1.5 T solenoid, about 20% loss in "transmission".



Individual sections

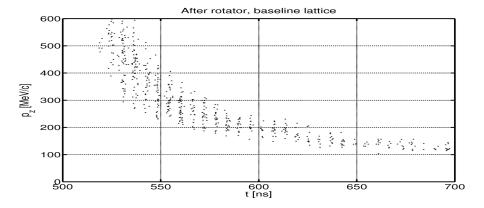
## Buncher and rotator

Model 10 in ICOOL assumes that  $G = g_0 + g_1 \left(\frac{z}{L}\right) + g_2 \left(\frac{z}{L}\right)^2$ , where z – longitudinal position, L – buncher length,  $g_0$ ,  $g_1$  and  $g_2$  are constant coefficients, G - RF gradient. Also,  $\nu_{RF} = \frac{n_b}{|t_{ref1} - t_{ref2}|}$ , where  $\nu_{RF} - RF$  frequency,  $n_b$  – number of bunches separating the two reference particles,  $t_{ref\{1,2\}} = \frac{z}{v_{ref\{1,2\}}}$ ,  $v_{ref\{1,2\}} = \frac{p_{ref\{1,2\}}}{\sqrt{p_{ref\{1,2\}}^2 + m^2}}$ .

I used these formulas in G4Beamline.

Individual sections

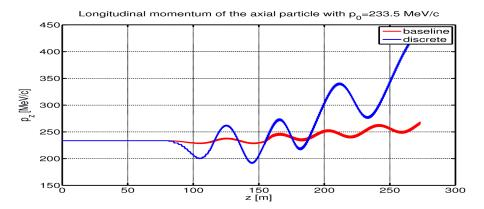
#### Rotator issue



Big issue: there is no rotation in the rotator section (RF time offset is not right, I guess). 7/13

Individual sections

#### Rotator issue continued



Reference particle with  $p_0 = 233.5$  MeV/c loses and regains energy in both buncher and rotator, clearly a synchronization issue. 8/13

Individual sections

#### Matcher and cooler

- In the "discrete" model both gradient and frequency values for RF provided.
- In the "baseline" model used \$frfcool, \$Vrfcool and \$ficool + standard G4Beamline pillbox RF cavity.
- Again, no proper time/phase offset.

## LiH absorber

LiH absorber between the rotator and matcher sections:

- "Baseline":  $p_{ref}$  goes from 233.5 to 233.0 MeV/c.
- "Discrete":  $p_{ref}$  goes from 233.5 to 230 MeV/c.
- Any comments?

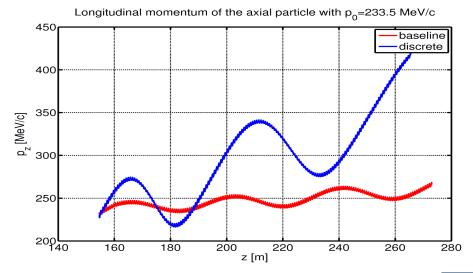
Absorbers

### LiH absorbers in matcher + cooler

- "Baseline": 10 & 11.5 mm.
- "Discrete": 11 & 11 mm.
- Results in higher energy gain by ref. particle (next slide).



#### Absorbers



# TODO:

- Understand & resolve the issue with RF synchronization (quick question: is there a way to trace in ICOOL what RF phase has been set to?).
- Find a way to do it in a (semi-)automatic fashion for future simulations. G4Beamline built-in "tune" command can only tweak RF gradient.
- Achieve proper phase rotation.
- Compare outcome to ICOOL.
- Use happily ever after (hopefully).