



# **The Front End**

# Harold Kirk Brookhaven National Lab July 11, 2012







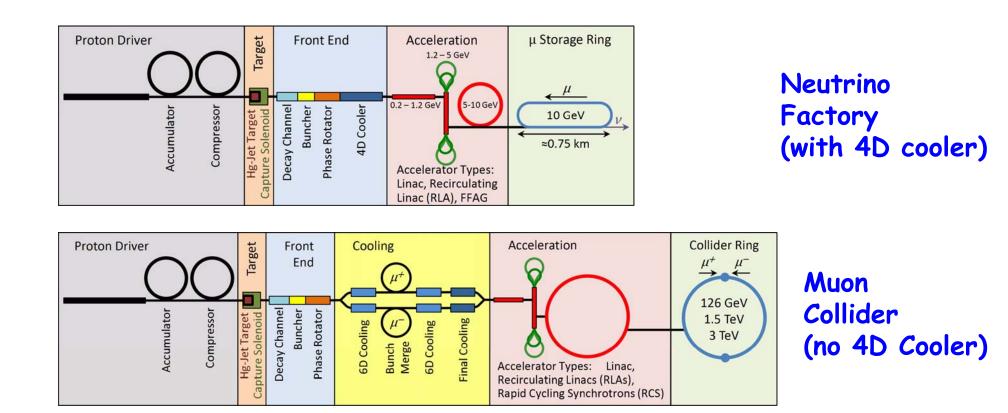
# Define Front End Major Sub-systems Key Challenges Future R&D Activities

### The Muon Collider/Neutrino Factory Front End



The Front End is that portion of the facility following the proton driver and target which delivers muons to the Muon Collider 6d cooling system or the Neutrino Factory acceleration system.

The proton source will have different bunch structures.



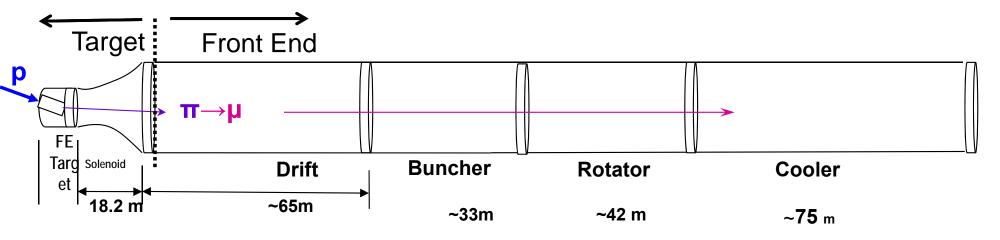
BROOKHAVEN NATIONAL LABORATORY



The Major Front End Sub-Systems



Drift/Decay Channel  $(\pi \rightarrow \mu)$ Buncher Rotator 4D Cooler



### **Buncher**

37 rf cavities

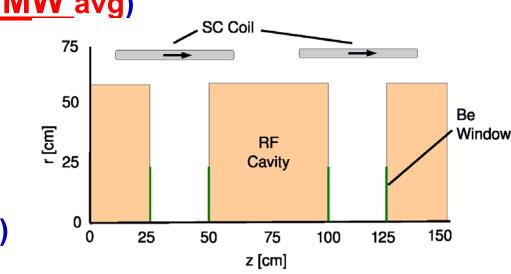
ROOKH*r*ven

NATIONAL LABORATORY

- 320 to 233.6 MHz (13 frequencies)
- 7.5 MV/m Peak rf gradient
- 24 MW Peak rf power (MC: 0.12 MW avg)
- 1.5T Peak magnetic field
- 33 m total length

#### Rotator

- 56 rf cavities
- 230 to 202.3 MHz (15 frequencies)
- 12 MV/m Peak rf gradient
- 140 MW Peak rf power (MC: 0.7 MW avg)
- 1.5 T Peak magnetic field
- 42 m total length

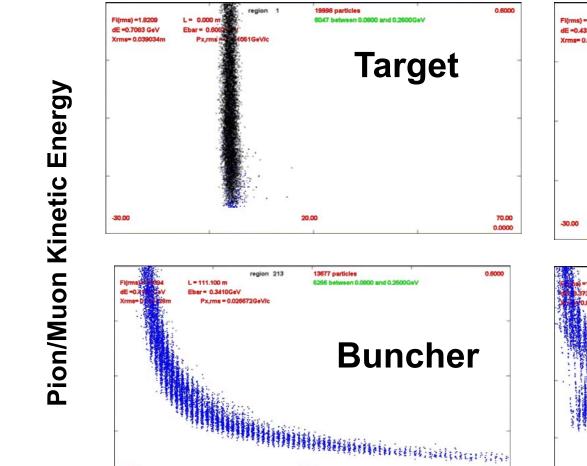


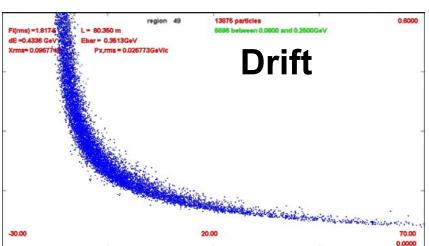
Key Buncher/Rotator Parameters

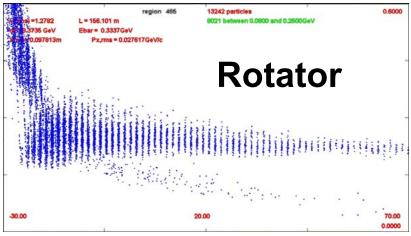


### BROOKHAVEN NATIONAL LABORATORY The Buncher/Rotator









стаи

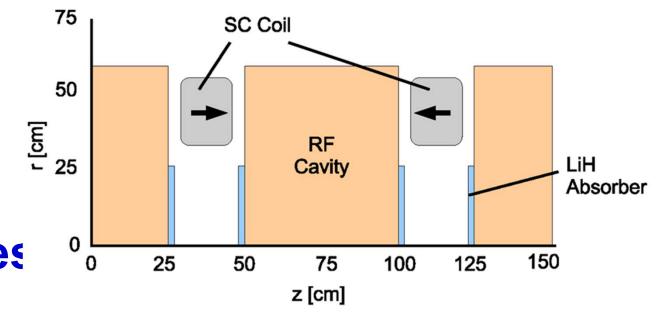
-30.00

0.0000



### The Cooler





- 100 rf cavities
- 201.25 MHz
- 15 MV/m peak rf gradient
- 400 MW peak rf power (NF: <u>8 MW avg</u>)
- 2.8T peak magnetic field



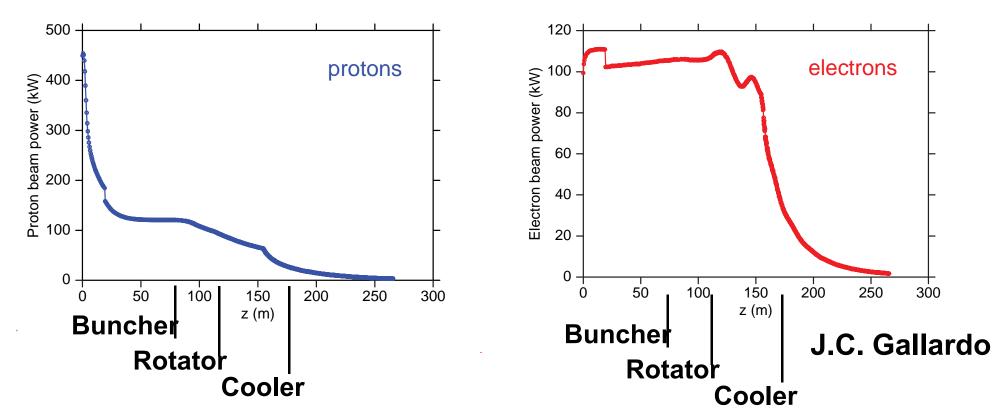


### **Buncher/Rotator/Cooler**

- Shielding of beam line components
- Performance of rf cavities in magnetic field
- Engineering constraints

### Front End Challenges-Beamline Shielding





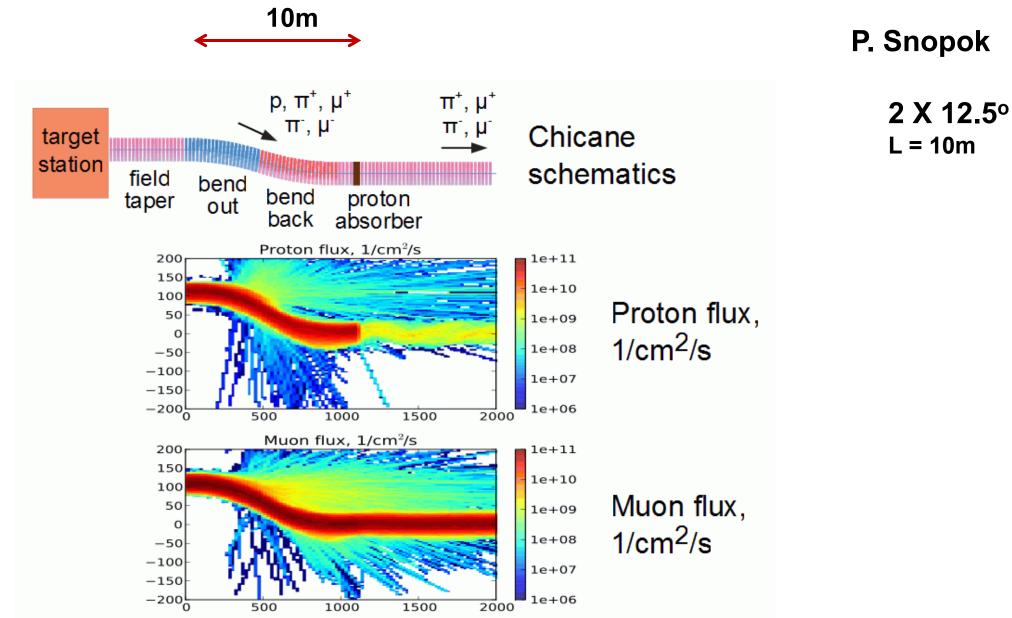
### **Mitigation Strategies**

ROOKHÆVEN

- Upstream bent solenoid
- Beryllium "beam stop" plugs

### **Bent Solenoid Chicane**



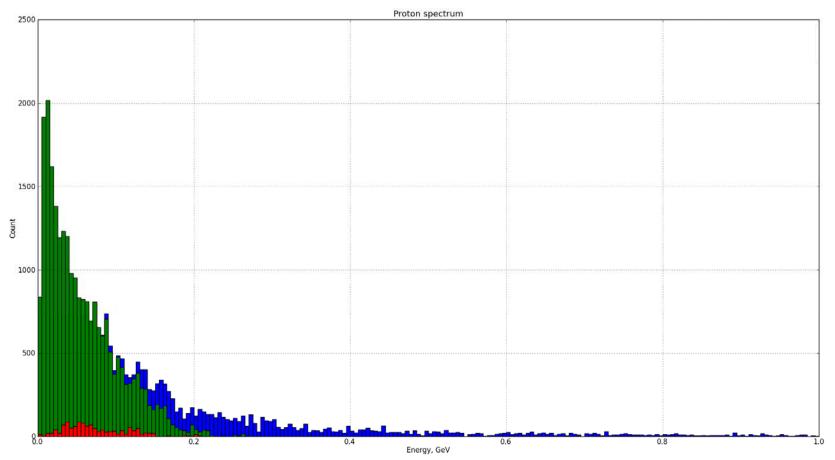


BROOKH&VEN





#### Stacked plot of protons entering into the Chicane



Blue: Removed by the chicane Green: Removed by absorber Red: Survive

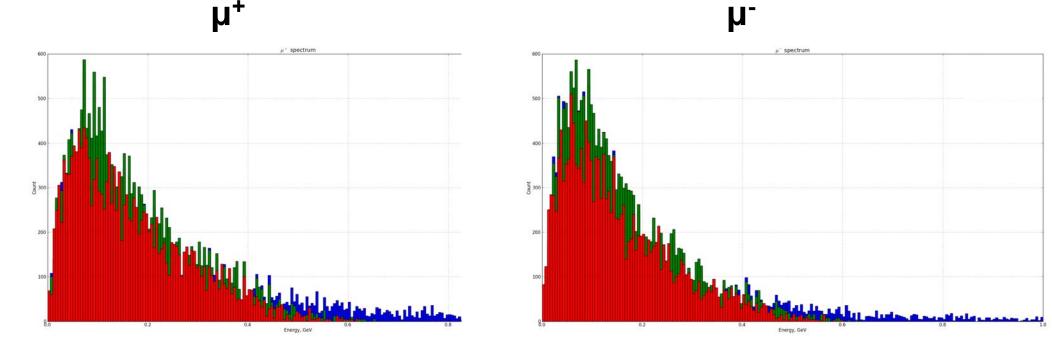
#### **Proton beam power reduced by 99%**

July 11, 2012

Muon Accelerator Program Advisory Committee Review (FNAL July 11-13, 2012)

### Muons through the Chicane





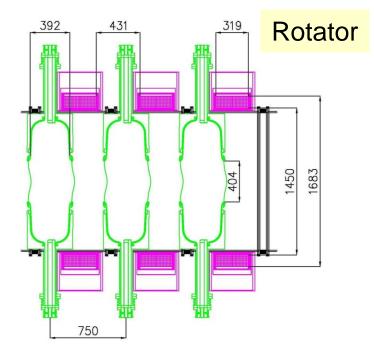
Blue: Removed by the chicane Green: Removed by Absorber Red: Survive

#### Muon Front End throughput reduced by 10-15%

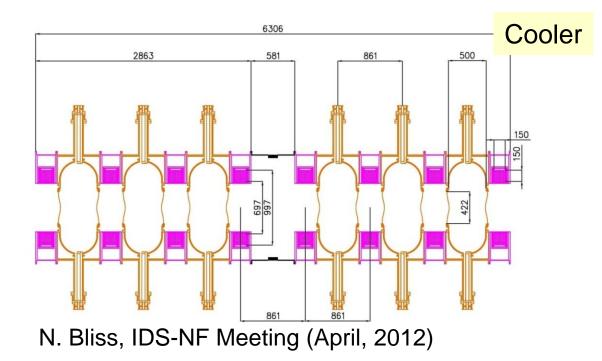
BROOKHAVEN

# Engineering challenges





nnkh/kven

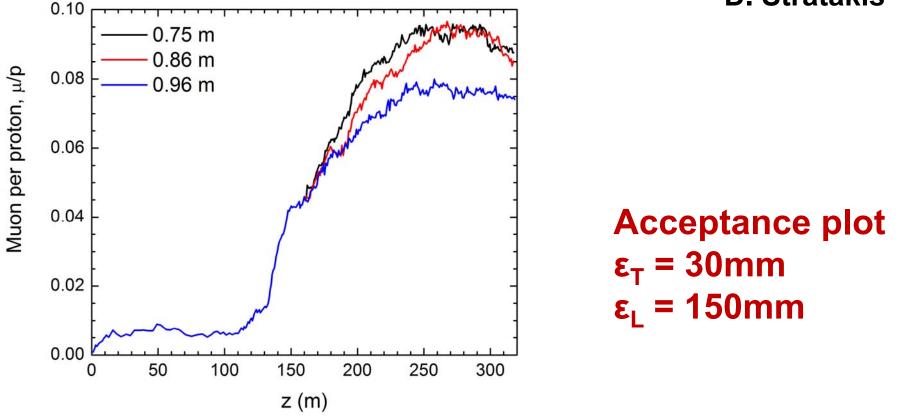


- IFD-NF Engineering studies:
  - Increase the gap between coils in buncher & rotator
  - Increase cooler cell length from 75 cm to 86 cm
  - Have one "empty" cell after a series of cavities





**D. Stratakis** 

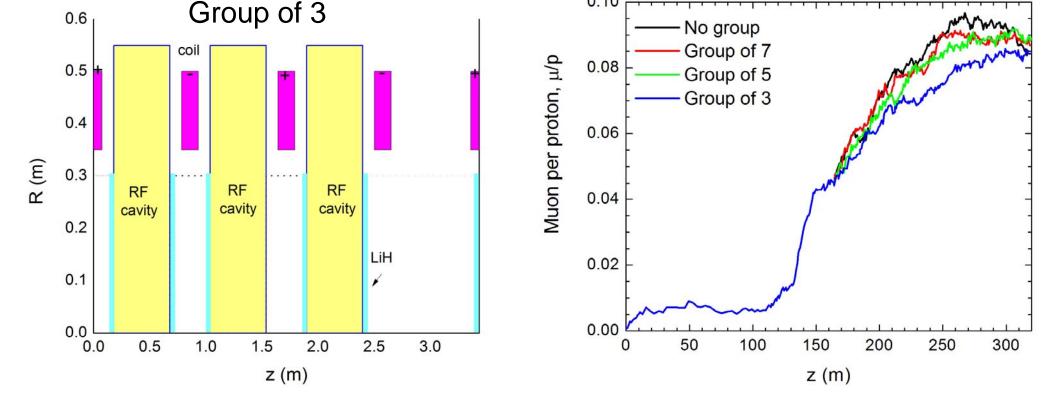


- Simulations show that it is safe to increase the cooler cell to 86cm without loss of performance.
- Beyond that point, performance is reduced

**OOKH**&VEN

NATIONAL LABORATORY

# There is a loss of ~5% if empty cell is after 5 or more cavities. Loss is ~12% for groups of 3



### Adding a gap between cavities

0.10



**D. Stratakis** 



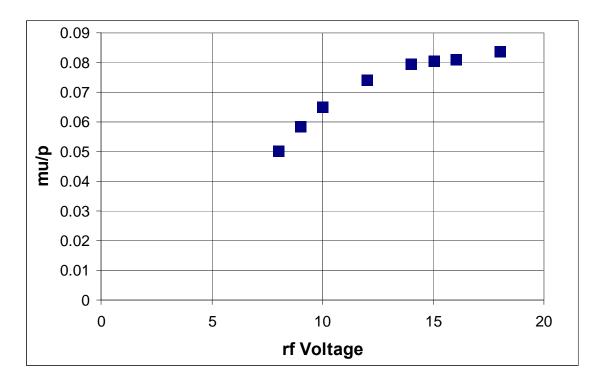
### Front End Challenges- RF



#### **D. Neuffer**

#### Machine performance reduced

- µ/p ratio reduced with rf gradient limitations
- **Mitigation Strategies:**
- Beryllium walled cavities
- Bucked Coil Lattices
- High Pressure (GH<sub>2</sub> filled) rf cavities

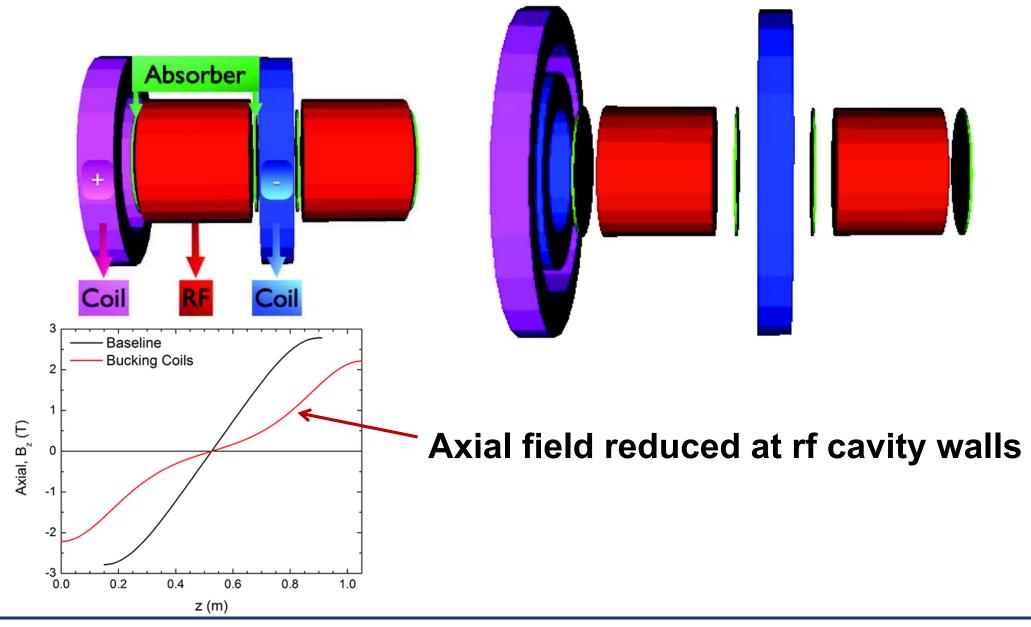


# 30% performance loss with factor 2 gradient reduction



### Bucked Coils





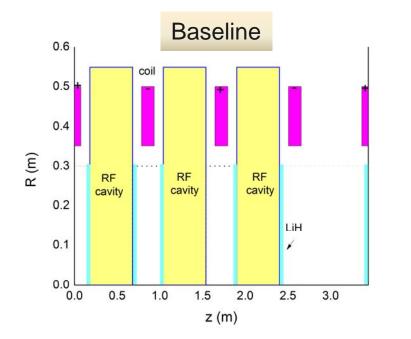


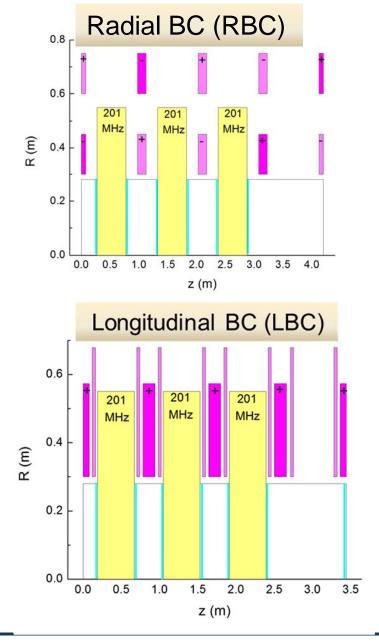
A. Alekou

**NKH K**VEN

NATIONAL LABORATORY

Н





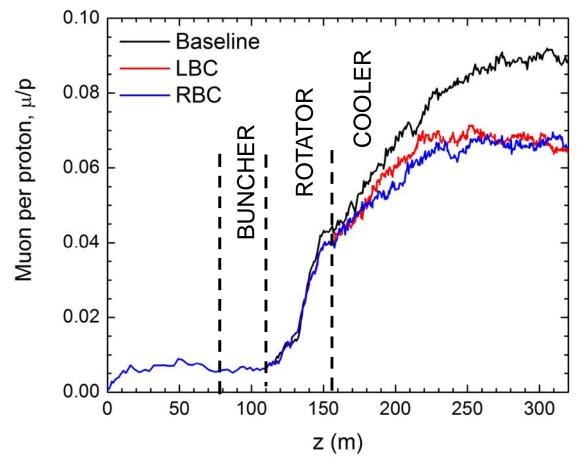
Muon Accelerator Program Advisory Committee Review (FNAL July 11-13, 2012)

18



# **ICOOL** Simulations

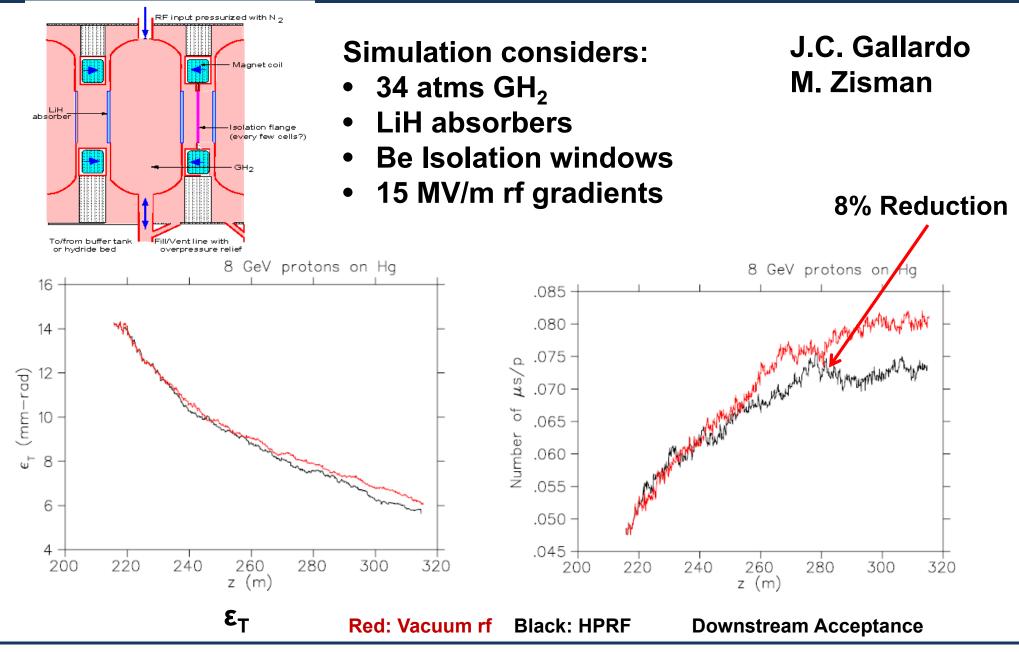




- Similar results for both LBC and RBC schemes
- 20% less muon per protons compared to baseline

### High Pressure Gas RF





**BROOKH**<sup>*K*</sup>**VEN** 

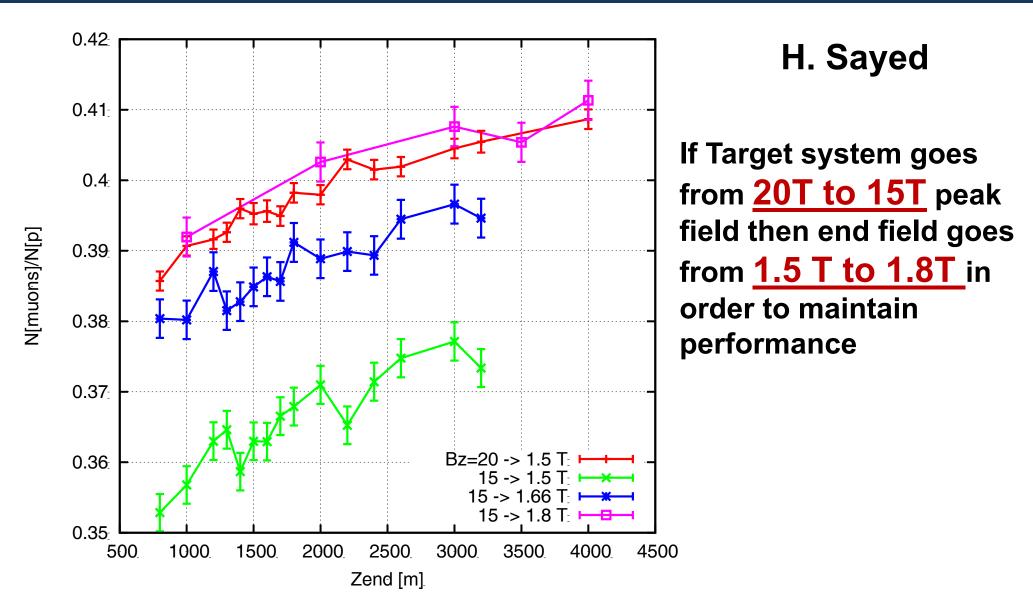
NATIONAL LABORATORY

Muon Accelerator Program Advisory Committee Review (FNAL July 11-13, 2012)



### **Target Taper**





# FY 13 R&D Activities



- Integrate Chicane into Decay region
- Respond to new Target taper 15T→1.8T
  - Set Decay channel, Buncher, Rotator to 1.8T
  - Establish new matching section into Cooler
  - Re-optimize Front End parameters
  - Evaluate Front End performance levels
- Support IDS-NF RDR activities

NOKHÆVEN

#### BROOKHAVEN NATIONAL LABORATORY FY 14 & 15 R&D Activities



- Optimize Front End for Muon Collider
- Respond to rf cavity technology results
- Support MAPFP1 activities





- A Front End baseline has been established
- Optimization studies have resulted in a 0.08  $\mu^\prime p$  throughput ratio for 8 GeV incoming protons
- Key Front End challenges
  - Performance of rf cavities in magnetic field
  - Energy deposition along Front End channel
- Mitigation strategies have been developed to address these challenges